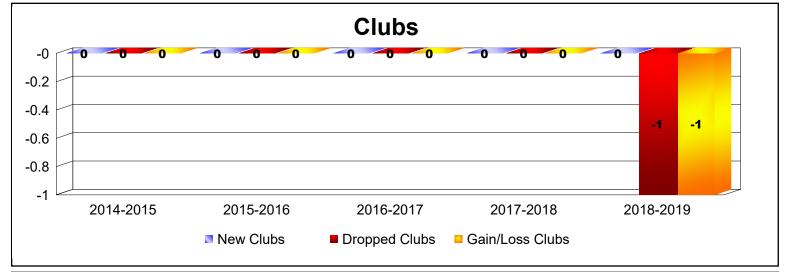
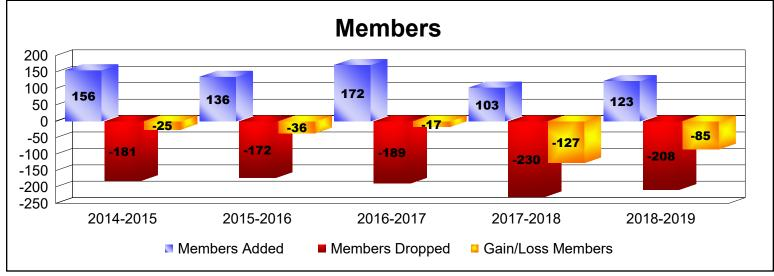
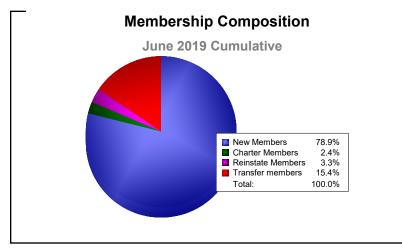
District 101 O

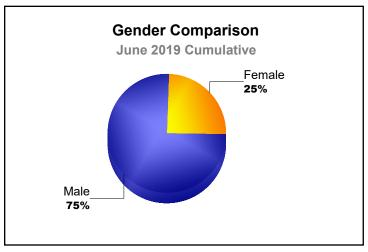
As of June 2019 Cumulative

Year	New Clubs	Dropped Clubs	Gain/ Loss Clubs	New Members	Charter Members	Reinstate Members	Transfer Members	Total Member Added	Total Members Dropped	Gain/ Loss Members
2014-2015	0	0	0	133	0	1	22	156	-181	-25
2015-2016	0	0	0	118	2	6	10	136	-172	-36
2016-2017	0	0	0	136	9	3	24	172	-189	-17
2017-2018	0	0	0	85	0	7	11	103	-230	-127
2018-2019	0	-1	-1	97	3	4	19	123	-208	-85
Average	0	0	0	114	3	4	17	138	-196	-58









MBR0065 Page 1 of 1 10/23/2019 1:29:21PM